


Topic: Letter 'i' Worksheet # 1



Student Name:\_\_\_\_\_Date:\_\_\_\_\_

Cut the light blue coloured paper in square pieces and paste on igloo.

# 'i' is for igloo.



Trace letter 'i'





Topic: Letter 'i' Worksheet # 2



scan QR code for catalogue

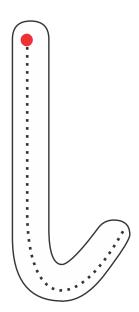
Student Name:\_\_\_\_\_Date:\_\_\_\_

Trace the letter 'i' and match the pictures:




















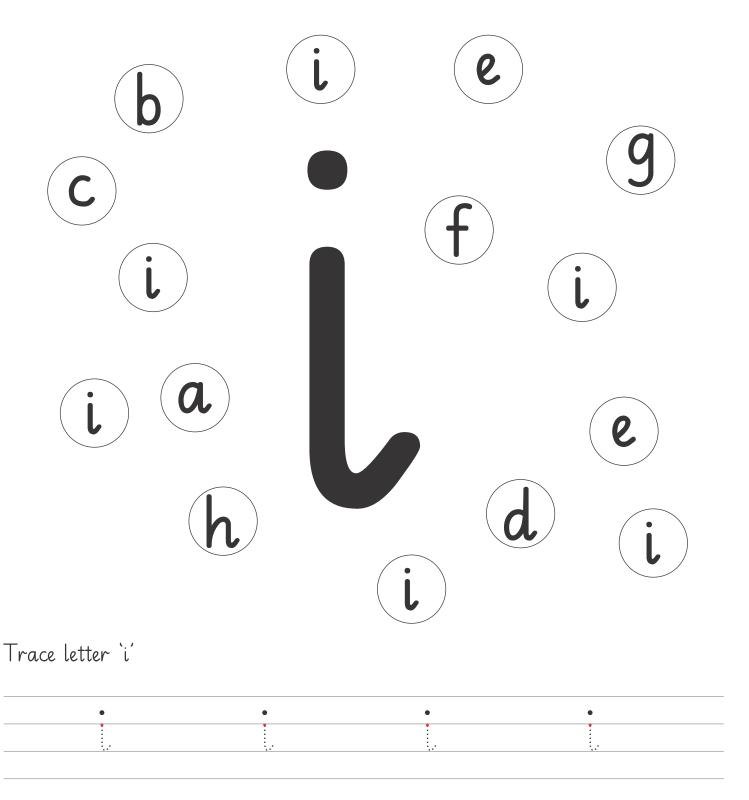
Topic: Letter 'i' Worksheet # 3



scan QR code for catalogue

Student Name:\_\_\_\_\_Date:\_\_\_\_\_

Find the letter 'i' and colour it.






Topic: Letter 'i' Worksheet # 4



Student Name:\_\_\_\_\_Date:\_\_\_\_\_

scan QR code for catalogue

Colour the iguana green with the finger printing and trace the letter 'i'.





Topic: Letter 'i' Worksheet # 5



scan QK code for catalogue

Student Name:\_\_\_\_\_Date:\_\_\_\_

Colour the inchworm and trace the letter 'i'.

